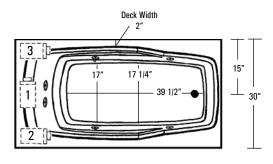
# **SYMPHONY 15**

SYMPHONY SERIES MODEL # AISE6030SY / AISE6030SYTO






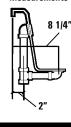
30"

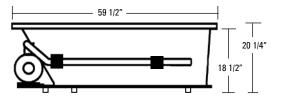
Ð

17



Rough-In Plumbing Measurements





# SPECIFICATIONS:

#### **GENERAL SPECIFICATIONS:**

Tub Size	59 1/2" x 30" x 20 1/4"
	151 cm x 76 cm x 51 cm
Bathing Well	39 1/2″ long
	17 1/4" wide
	18 5/8" interior depth
Maximum Water Depth	12 1/2"
Shipping Weight	144 lbs. / 65 kg
Tub Weight Filled	480 lbs. / 218 kg
Tub Only Weight	105 lbs. / 48 kg
Gallons to Overflow	45 gal. / 170 L
Gallons to Operate	41 gal. / 155 L

#### **ELECTRICAL SPECIFICATIONS:**

Pump	
Requirement	

.80 HP; 5.5 AMP; 110V 15 AMP; 110V, separate circuit required protected w/ Class A GFCI

### STANDARD EQUIPMENT:

- 6 Hydrotherapy Jets including:
- 2 Spinning Back Jets
- 4 Directional Jets
- Aquatic Quality Features:
- .80 HP Run-Dry Pump
- Bath-Side On/Off Air Button
- "Quiet Pad" Anti-Vibration Pump Mount for Quiet Pump Operation - Heat-bent Rigid PVC Piping for Optimum Sanitary Conditions
- Color Matched Trim and Jets (Select Colors)
- Durable, Easy to Clean, Lucite<sup>®</sup> Cast Acrylic Surface
- Available in 8 Standard No-Charge Colors
- UL and IAPMO Listed, Factory Tested

#### Limited 10 Year Warranty

## **OPTIONAL EQUIPMENT:**

- Comfort Pillow--Oval or Rectangle
- Bolt-On Grab Bars
- White, Biscuit, Chrome, Polished Brass, Gold, Polished Nickel, Satin Nickel or Oil Rubbed Bronze
- Lift & Turn Waste and Overflow
  Chrome, Polished Brass, Gold, Satin Nickel,
  Delished Nickel, and Overflow
- Polished Nickel or Oil Rubbed Bronze Cable Drive Waste and Overflow
- Chrome, Polished Brass, Gold, Satin Nickel, Polished Nickel, Oil Rubbed Bronze or Color Matched (Bone, White and Biscuit Only)
- 3-T Integral Tiling Flange, 4-T Integral Tiling Flange
- Optional Pump Location
- Color Matched Acrylic Skirt

All acrylic colors featured by Aquatic match the industry's leading fixture manufacturers.

Fax-On-Demand Document # 1283



The manufacturer accepts a 1/4" variance. There are variations on each tub and specifications are subject to change as we improve upon our product as required. The dimensions needed for site preparation and structure building should be measured from the tub; Aquatic Industries, Inc. assumes no responsibility for preparatory work. www.aquaticwhirlpools.com 800.555.5324